Survey Gathering using Frontline SMS Program on your Mobile Phone

Quick Guide

RHU Roxas
Use for the Safe
Motherhood Program

To open Frontline SMS on your Mobile:

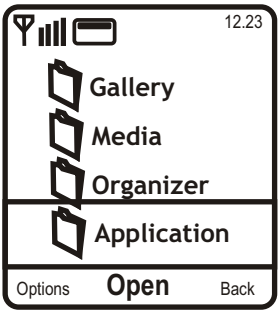

1 Select:
Menu > Applications

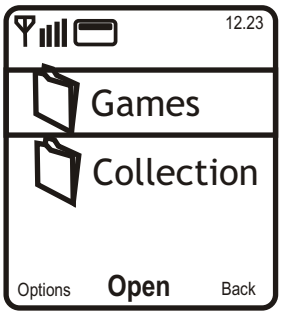

2 Select:
Games

3 Select:
Frontline SMS

To save your SMS server number:

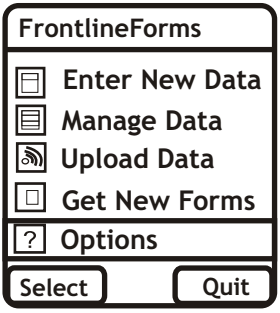

1 Options
then SELECT

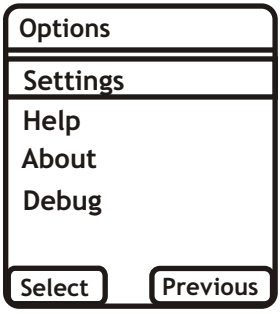

2 Settings
then SELECT

3 Input Server Number
"Save Settings"
then SELECT

To start inputting your survey data:

1 Enter New Data
then SELECT

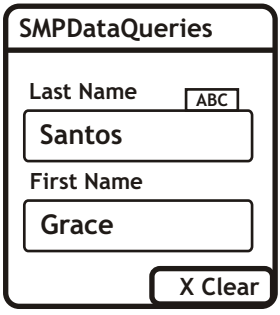

2 Type your
Data Survey

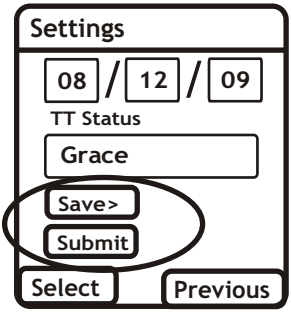

3 You can save
or directly submit
your data

To submit you data to the server:

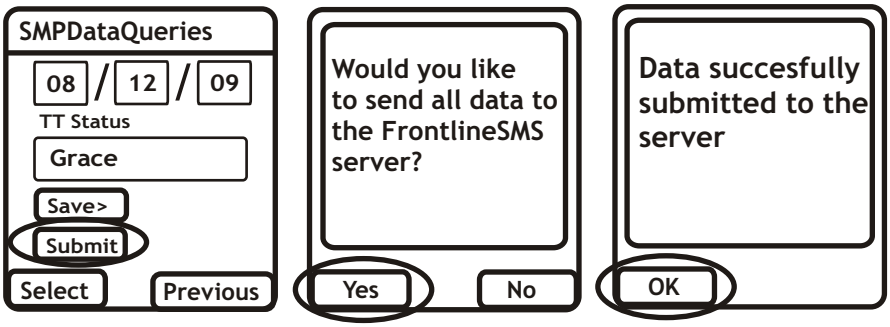

1 Select on "SUBMIT"

2 Press "Yes"

3 Wait for Message Confirmation then press "OK"

To open saved data:

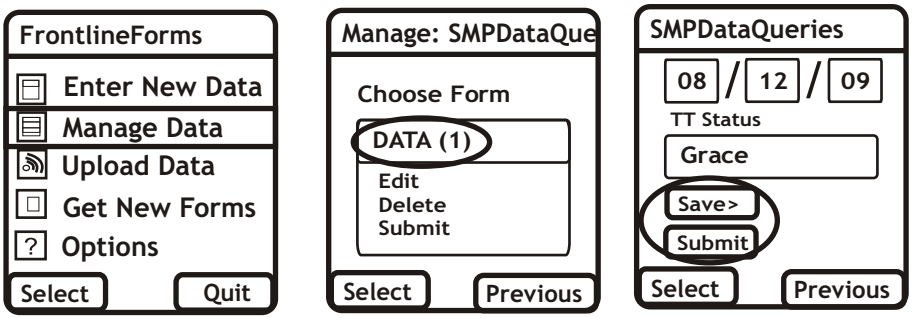

1 Options then SELECT

2 Select Data *You can choose to "Edit", or "Submit"*

3 After Editing Data, *You can choose to "Save" or "Submit"*

To receive a new form (from Frontline Server)

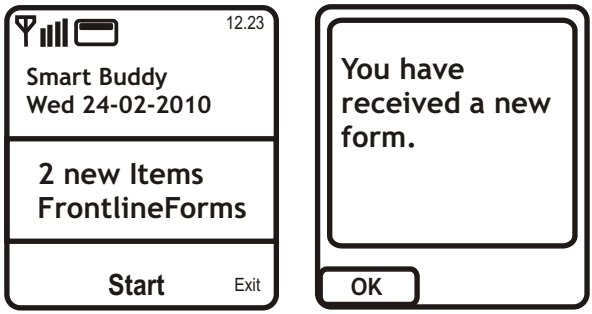

Massages that you will see on your phone display screen open message then in FrontlineForms, press "OK"

To receive a new form (from Frontline Server)

Continuation:

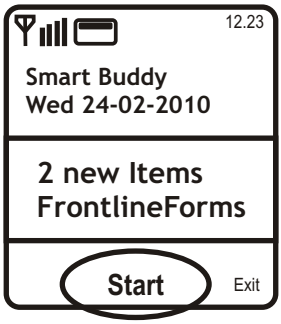

1 From the main menu of your phone, press “Start”

2 From the menu of your Frontline application, press “Ok”

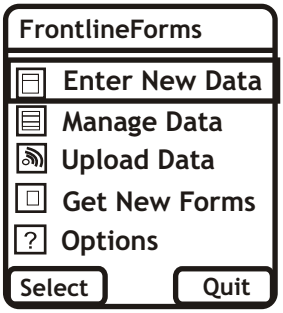

3 Enter New Data then “SELECT”

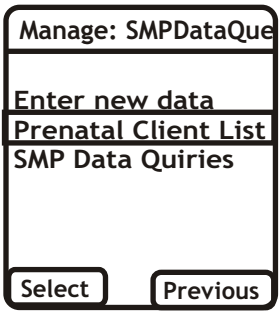

4 Select the “New Data”

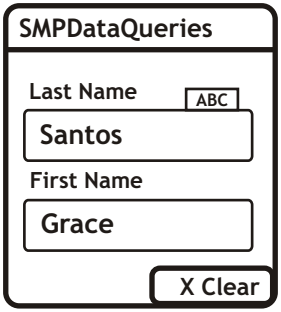

5 Start using your new form

To request a new form:

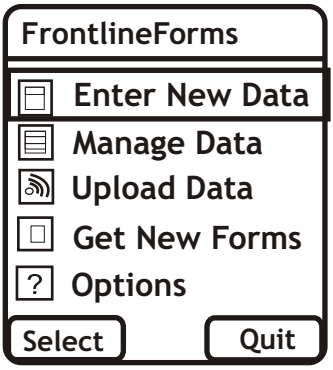

1 Select "Get New Forms"

2 Wait for a reply and repeat steps " To receive new form"

To request a new form from text:

Type in:

request (space) form(space) (name of sender)

(then send to the frontine sms server number)

In case your Frontline SMS program on your Mobile Phone got lost,

Go to the Frontline Administrator from the RHU and request a new Frontline SMS application

Know more:
www.frontlinesms.com

Join the forum:
http://frontlinesms.ning.com/

KIWANJA.net

PANACeA

International Development Research Centre

Molave Development Foundation, Inc.

Rural Health Unit - Roxas Mindoro